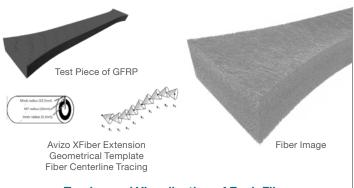

Avizo Software for Fiber Analysis

Fiber structure and orientation analysis for FRP

Single Fiber Extraction From CT Image



Tracing and Visualization of Each Fiber



Fiber Orientation Colormap

Measurements for Quantitative Analysis

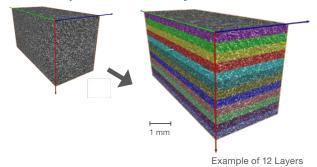
Each Fiber

- Length
- Orientation
- Diameter
- Volume
- Surface Area
- Tortuosity...

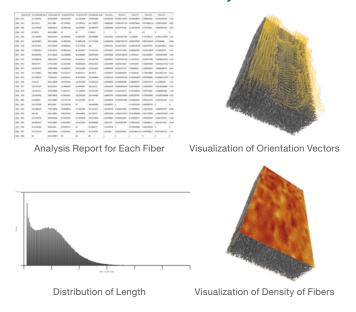
Full/Sub-Volume

- Total Fiber Volume
- **Total Fiber Surface** Area
- Orientation Tensors
- Main Orientation Vectors
- Fibers Density...

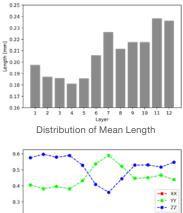
Split Volume to 12 Layers

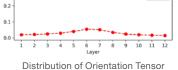


Full-Volume Analysis



Layerwise Volume Analysis





Trend Analysis of fiber orientation in core and skin layers under injection molding

Find out more at thermofisher.com/amira-avizo

